
#### CEDRAL









#### TIMELESSLY BEAUTIFUL FACADES



**EASY TO INSTALL** 



LOW MAINTENANCE



**RESISTANT** 

to rot and immune to attack by pests and insects



EXCELLENT FIRE PERFORMANCE

Class 0 and EN 13501-1 fire performance classified to A2-s1, d0



**UV RESISTANT** 



FACTORY APPLIED COLOUR







#### THE DNA OF CEDRAL

#### The ideal low maintenance, rot free alternative to traditional timber weatherboard.

Fibre cement offers both contemporary and flexible design options, and is used by many architects and homeowners to create stunning facades. The simple combination of wood cellulose, sand, synthetic fibres, water and cement make fibre cement one of the most environmentally friendly and comprehensive building products available.

#### Hard as stone, easy as wood.

The material's multi-layered fibre structure supports the cement and other elements, which gives it impressive strength, and means that it can be far thinner than concrete.

### WHICH CEDRAL STYLE SUITS YOU?

#### CEDRAL LAP

Cedral Lap is specially designed so the planks are overlapped when installed to create a traditional clapboard aesthetic on your facade.

Length3600 mmWidth190 mmThickness10 mmWeight per board11.2 kg



Cedral timber effect

#### CEDRAL CLICK

Cedral Click is a tongue and groove cladding material creating a modern, flush-fitting facade.

Length3600 mmWidth186 mmThickness12 mmWeight per board12.2 kg



Cedral timber effect





#### THE CEDRAL COLLECTION



#### Cedral suits every style

Cedral is ideal as an over-clad solution for existing properties, or as part of a new build facade. Available in a wide selection of factory applied colours, enabling homeowners and architects to create striking, individual homes, which are low maintenance.

This publication is based on the latest data available at the time of printing. Due to product changes, improvements and other factors, the Company reserves the right to change or withdraw information contained herein without prior notice. For specific applications users should refer to the Technical Support Department and relevant Standards and Codes of Practice for guidance. The photography shown in the document should not necessarily be taken as recommendations of good practice. The printing process restricts the exact representation of colours. For true colour reference, please request product samples. This document is protected by International copyright laws. Reproduction and distribution in whole or in part without prior written permission is strictly prohibited. Cedral is a registered of Etex NV or an affiliate thereof. Any use without authorisation is prohibited and may violate trademark laws.

#### Design Collection a modern statement

## C01 White C51 Silver Grey C05 Platinum Grey C18 Slate Grey C15 Steel Grey C50 Black

The Design Collection is available in Cedral Lap Wood, Cedral Click Wood and Cedral Click Smooth.

#### Natural Collection making nature part of the home



The Natural Collection is available in Cedral Lap Wood and Cedral Click Wood. Cedral Click Smooth is available subject to extended lead times.

#### Expressive Collection creating a characterful home Classic Collection the epitome of elegance

# C72 Brick Red C54 Pewter Grey C21 Walnut Brown

The Expressive Collection is available in Cedral Lap Wood and Cedral Click Wood. Cedral Click Smooth is available subject to extended lead times.

C74 Basalt Grey

C18 Slate Grey

C75 Metal Green



The Classic Collection is available in Cedral Lap Wood and Cedral Click Wood. Cedral Click Smooth is available subject to extended lead times.

## FINDING THE PERFECT COLOUR FOR YOUR FACADE





Your home's facade reflects your unique style and personality. Choosing the right colour can enhance its charm and make a lasting impression.

With Cedral's expertise and support, you can confidently select the perfect colours that will enhance the beauty and charm of your home. Whether you opt for dark or light, cool or warm, neutral, or vibrant shades, Cedral's commitment is to ensure that your home's facade becomes a captivating visual statement that you can take pride in. Trust in our guidance and let us assist you in creating a remarkable transformation that will leave a lasting impression on all who behold it. Your dream home exterior awaits, and Cedral is here to turn it into reality.

Your home should be an extension of your individuality. Consider the following questions to understand your personality and find a colour that resonates with you:

REFLECT YOUR

Are you outgoing and energetic? Bold and vibrant colours like in the **Expressive Collection** will suit you perfectly.

Do you prefer calmness, elegance, and tranquility? Consider the light and soft tones of the Classic Collection.

Do you want to highlight the lines and modernity of your home? You should find the perfect colour in the **Design Collection**.

Do you want to integrate your home within its natural surroundings? You'll find your perfect match in the **Natural Collection**.









#### CONSIDER YOUR SURROUNDINGS:

The environment in which your home is situated plays a crucial role in colour selection. Take these factors into account:

If you live in a lush, green environment, earthy tones like Clay Brown or Walnut Brown can harmonize with nature. For a coastal location, shades of blue such as Ocean Blue can evoke a seaside feel.

The architectural style of your home can influence colour choices. Traditional homes may look elegant with neutral shades, while modern designs can handle bolder, contrasting colours.



#### TEST AND VISUALISE:

Before committing to a colour, it's essential to see how it looks in different lighting conditions. Consider these steps:

- Request small samples to see how they appear against your home's exterior.
- Visualise Cedral on your home using our augmented reality app! Combining the latest AR technology and Cedral's full facade range, our app allows you to virtually try different Cedral materials and colours on your home so you can visualise your new facade in just a few clicks!

Choosing the right colour for your home's facade is a personal and exciting journey. By considering your personality, surroundings, home features, neighbourhood, and visualising the options, you can confidently select a colour that reflects your style and creates a welcoming impression for years to come.

Remember, Cedral is here to guide you through this process, offering advice and assistance to help you make the best choice. Together, let's transform your home's facade into a stunning reflection of your personal style and preferences.



#### Design Collection

a modern statement

#### Embrace the power of simplicity

A monochromatic palette, curated to highlight the lines of your home and make bold design statements. Based on black and grey tones, the Design Collection creates a sense of timeless permanence where less is more.


Cedral Click Wood C05 **Platinum Grey** Horizontal















Slate Grey for a solid look. A refined colour with subtle blue undertones, inspired by slate material. Strong and steady, it exudes a sense of sophistication and maturity, giving homes a modern look while complementing different colours and textures. When combined with light tones, Slate Grey creates a striking visual contrast.

Cedral Click Smooth C18 **Slate Grey** Vertical









### The impact of the Black and Silver Grey colour combination

on our facade

Choosing the right colour combination for a building's exterior facade is a significant decision. It not only sets the tone and style of the building but also has the power to leave a lasting impression.

Black is a colour that exudes elegance, sophistication and timelessness. Its deep and powerful nature draws attention and adds a touch of drama and excitement to any structure. "When envisioning our building, we knew that incorporating black as a key element was essential. We were captivated by the versatility of black as it seamlessly blends into various architectural styles, from contemporary to traditional." The commanding presence of black creates a striking contrast with the surroundings. It forms a visually appealing focal point, accentuates the building, and leaves a lasting impression. The intense nature of black also emphasizes the architectural features and lines, giving the overall design depth and dimension.

On the other hand, Silver Grey complements black with its understated elegance and modern allure. It is a versatile colour that effortlessly integrates into different designs and adds a touch of sophistication and subtlety. Silver Grey brings a contemporary touch to the overall colour palette and enhances the visual appeal of the building.

It has the unique ability to reflect light and create a subtle shimmer that adds depth and texture to the facade design. This effect is particularly fascinating when sunlight interacts with the surfaces, creating a dynamic interplay of light and shadow. The soft and soothing nature of Silver Grey also creates an atmosphere of calmness and serenity within the building.

The Powerful Combination: When Black and Silver Grey are combined, a powerful and captivating visual effect is created. The contrast between the two colours is striking, with Black making a bold statement and Silver Grey offering refined balance. This combination infuses the facade with a sense of dynamism and tension that captivates the viewer's attention.

"We are thrilled with our decision to incorporate the Black and Silver Grey colour combination into the exterior facade of our building. It has elevated the overall design and turned it into a highlight in our surroundings. The versatility, timelessness, and ability to leave a lasting impression has exceeded our expectations, and we take pride in labeling our building as a true testament to the fascinating impact."



#### **Expressive Collection**

#### creating a characterful home

#### Rekindle the vibrancy and originality of a home

A rich palette designed to complement and contrast existing materials. Deeply saturated colours draw inspiration from brick, metals and corten steel and create a unique and eye-catching look.

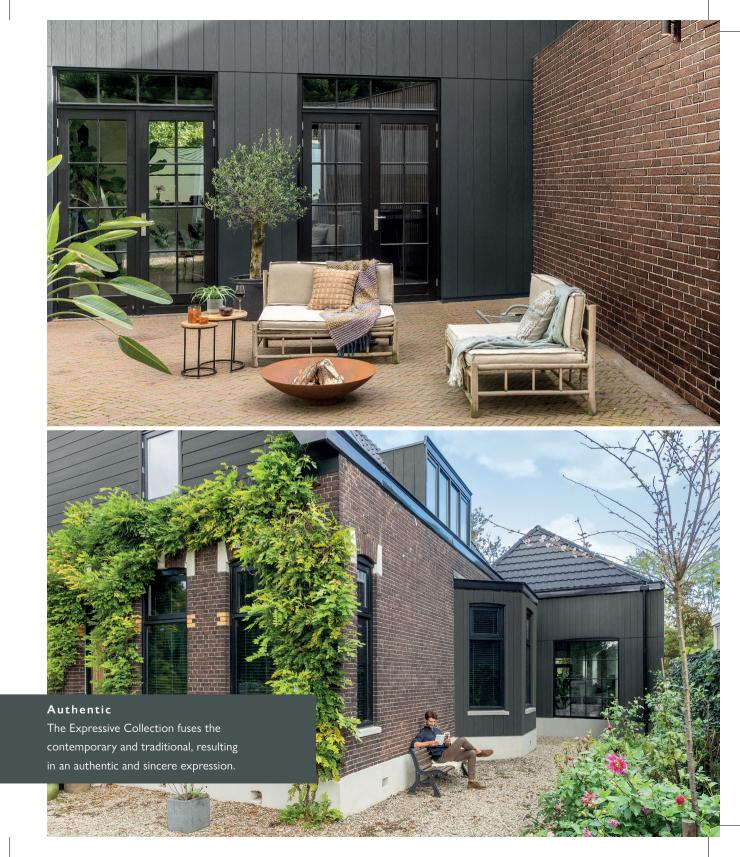
Cedral Click Wood and Lap Wood

C75 **Metal Green**Horizontal and vertical



















Brick Red for adventure. The rich colour portrays confidence and adds an original touch to a contemporary house. Its warm, earthy tone exudes friendliness and energy making the colour a perfect choice for those who aren't afraid to venture off well-trodden paths.

Cedral Lap Wood C72 **Brick Red** Horizontal





Cedral Click Wood C18 **Slate Grey** Vertical











Cedral Click Wood C54 **Pewter Grey** Horizontal








Pewter Grey for a perfect background. The deep and muted colour refers to natural elements and creates a sense of stability, with a modern twist. Its brown and grey layers add a distinctive yet soothing touch to a home. Timeless and suitable for durable and practical facades.





## The transformative effect of Basalt Grey in combination with brick and render



The choice of the right colour combination for a building's facade can play a significant role in creating an impressive and appealing appearance.

Contrast and Balance: The combination of Basalt Grey with red brick and white plaster creates a fascinating contrast and a balanced harmony. The red brick brings a warm and inviting atmosphere, while the white plaster adds a clean and bright aesthetic. Introducing Basalt Grey as a third colour gives the facade a modern and refined touch. The contrast between different colours and textures creates visual dynamics that draw attention and make the building stand out from its surroundings.

Timeless Elegance: Basalt Grey is a colour that exudes timeless elegance and sophistication. In combination with other materials, it gives the building a contemporary and appealing look. Basalt Grey acts as a neutral background that harmoniously complements the vibrant colours of the brick and the brightness of the render.

Emphasizing Architecture: The colour Basalt Grey plays an important role in emphasizing the architectural features of the building.

By using Basalt Grey in specific areas of the facade, these architectural details are highlighted and gain additional visual significance. Basalt Grey serves as a contouring element that accentuates the building's shapes and lines, giving it structure and depth.

Emotional Impact: Colours have a strong emotional impact on people and can influence mood and perception. The combination of Basalt Grey with other materials creates a specific atmosphere and emotional resonance.

Long-term Value Appreciation: A building with an attractive facade generally has a higher market value and better rentability. The combination of these colours creates a timeless and appealing aesthetic that remains current over the years and leaves a positive impression on potential buyers or tenants. Additionally, the energetic refurbishment of the ventilated facade has led to a significant increase in the building's value.

The decision to choose this colour combination will undoubtedly contribute to making the building impressive, contemporary, and appealing to both owners and viewers.



#### Natural Collection

making nature part of the home

#### Embrace holistic and conscious living

A colour palette guided by nature to build homes in harmony with their surroundings. Inspired by the scents, sounds, and textures found in nature, the colours awaken multiple senses.

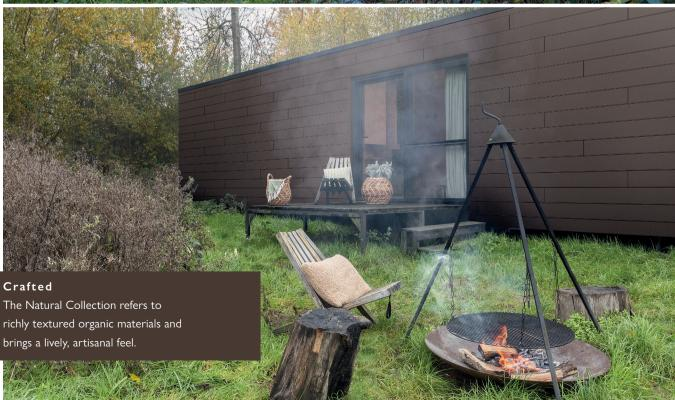
Cedral Click Wood C21 **Walnut Brown** Horizontal














Cedral Lap Wood C71 **Sand Yellow** Horizontal







Sand Yellow for brightness. A bright, warm colour with a particularly uplifting effect. Even a small amount of sand yellow enlivens the exterior reflecting a natural living with a positive attitude.





## The use of Ocean Blue in harmony with nature



The use of Ocean Blue from the Natural Collection on the facade of a building is a decision that holds both aesthetic and symbolic significance. This natural colour establishes a connection with nature and creates a harmonious and appealing visual effect.

Ocean Blue is a cool and calming colour that evokes the tones of the sea. It generates a sense of freshness and tranquility, conveying a natural atmosphere. This colour blends beautifully with various architectural styles and can convey a multitude of messages.

The use of Ocean Blue on the facade can establish a visual connection to water. It brings to mind the soothing sound of waves and the vastness of the ocean. This association can have a calming and relaxing effect, imparting a sense of freedom and harmony.

Furthermore, the use of Ocean Blue can convey an ecological message. The colour reminds us of the pure and clear water of the ocean, symbolizing the importance of water for life on Earth. It serves as a reminder of the need to protect and preserve our water resources.

Moreover, Ocean Blue possesses a timeless elegance that remains relevant in the future. Unlike trendy or seasonal colours, Ocean Blue maintains its relevance and aesthetics over the years. This longevity is particularly important when it comes to facade design, as it should remain attractive and enduring in the long run.

The use of Ocean Blue can also emphasize and highlight the architectural features of the building. This cool colour can accentuate the lines and forms of the structure, lending it visual depth. By incorporating Ocean Blue, architectural details can take centre stage and enrich the overall image of the building.

Ocean Blue can also create a strong contrast with the surrounding environment, making the building a focal point. This contrast can pique the interest of viewers and draw their attention to the structure. It can transform the building into a distinctive feature in the landscape.



#### Classic Collection

#### the epitome of elegance

#### Enhance your way of living

A harmonious colour palette selected to create a calming and inviting atmosphere. With a palette of light and soft tones, the collection imbues a home with an atmosphere of ease, beauty and timelessness.

Cedral Lap Wood
C76 **Tea Green**Horizontal

















Pebble Grey for a lavish setting. A warm classic colour that welcomes you home. It pairs particularly well with dark wood doors, window trims and balconies, creating a homey nest. Due to its practicality, surfaces are easy to maintain because the colour doesn't show dirt easily.

Cedral Click Wood C77 **Pebble Grey** Horizontal and vertical





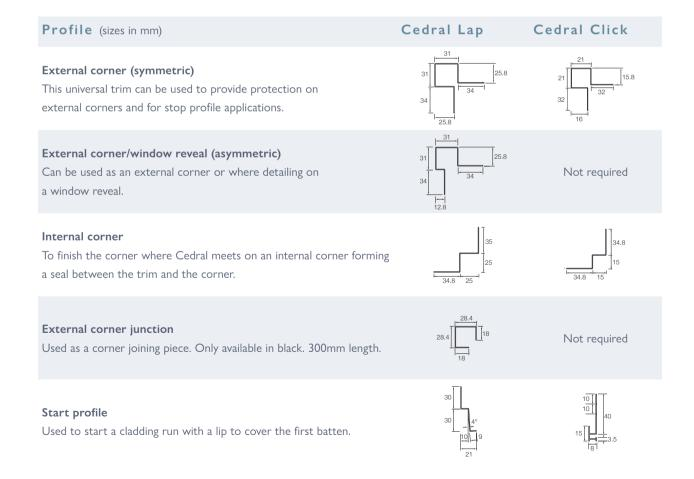


### COMPLETE SYSTEM SOLUTION

#### Aluminium profiles

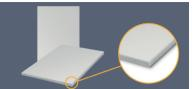
A full range of aluminium profiles is available in complementary colours, for both Cedral Lap and Click, which provides a complete cladding solution. Please refer to the Cedral Fixing Guide for more information on the aluminium profiles.

To download a copy of the Cedral Fixing Guide, visit the download centre at cedral.world.



#### Cedral Board

Cedral board helps you to create an attractive, consistent look down to the very last detail. They can be used to cover roof edges, reveals and other facade elements to match or contrast your facade.



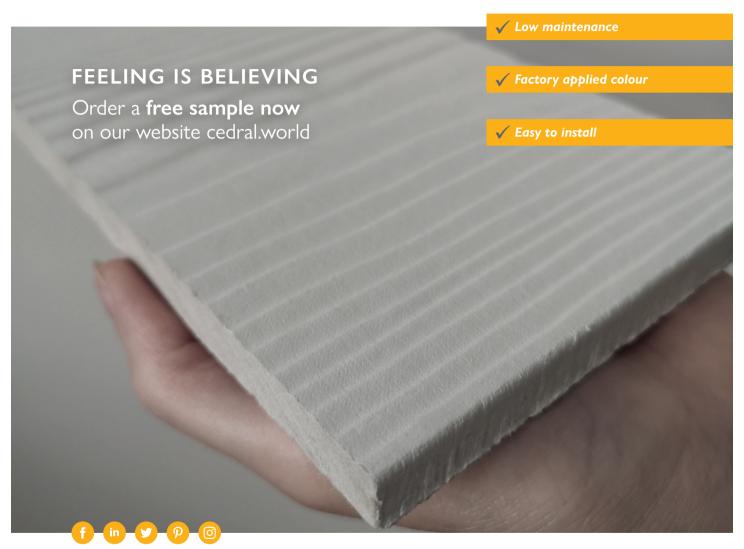
#### Accessories

- Cedral Click Clips are required when installing Cedral Click. These are supplied complete with stainless steel screws.
- Cedral touch up paint and colour matched screws are available. For the full accessories range, please refer to the Cedral Fixing Guide.

Profile (sizes in mm)	Cedral Lap	Cedral Click
Vertical start profile Used to start a vertical cladding run.	Not required	34
End profile Hides any sharp corners and protects the Cedral edges from wear and tear.	26 17 25 45	Not required
Connection profile  End trim to finish Cedral when used as a single piece on a window reveal or soffit.	10 15.6	10 7 42
Perforated closure Used to protect against pest infestation and debris. Galvanised finish 2.5m length.	40, 50, 70 or 100	40, 50, 70 or 100
Window lintel profile Used to finish above the window and to support next course of Cedral Click.	Not required	24 56

#### CEDRAL





#### MORE AT CEDRAL.WORLD

Etex Ireland Ltd.

Kilkenny Road | Athy | Co. Kildare | R14 VN84

info.ireland@cedral.world

